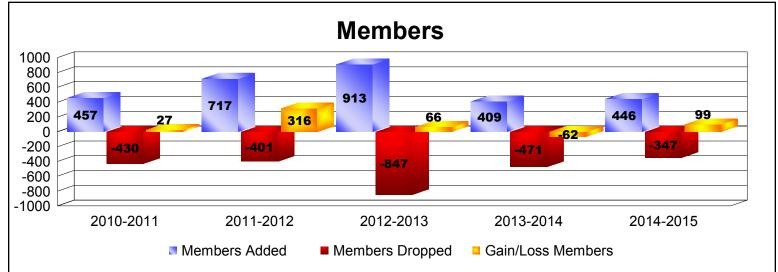
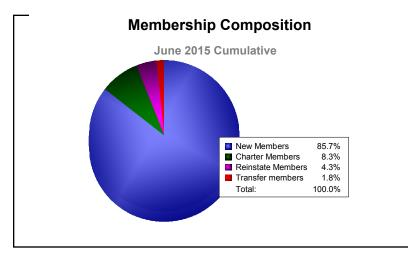
District 300 A3

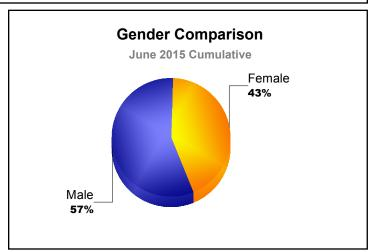
As of June 2015 Cumulative

Year	New Clubs	Dropped Clubs	Gain/ Loss Clubs	New Members	Charter Members	Reinstate Members	Transfer Members	Total Member Added	Total Members Dropped	Gain/ Loss Members
2010-2011	5	0	5	298	128	9	22	457	-430	27
2011-2012	2	0	2	555	67	93	2	717	-401	316
2012-2013	3	0	3	670	142	87	14	913	-847	66
2013-2014	2	0	2	329	66	9	5	409	-471	-62
2014-2015	1	-3	-2	382	37	19	8	446	-347	99
Average	3	-1	2	447	88	43	10	588	-499	89









MBR0065 Page 1 of 1 7/23/2015 9:09:23AM